

CELL/GPS/(K-PCS,PCS,WCDMA) Triplexer

Series/type: B9102

Ordering code: B39162B9102J810

Date: November 27, 2009

Version: 2.3

<sup>©</sup> EPCOS AG 2009. Reproduction, publication and dissemination of this data sheet, enclosures hereto and the information contained therein without EPCOS' prior express consent is prohibited.



B9102

CELL/GPS/(K-PCS,PCS,WCDMA) Triplexer

859 / 1575.42 / 1810 / 1920 / 2140 MHz

**Data Sheet** 



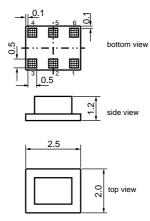
#### **Application**

- Low loss LTCC Triplexer for mobile phones covering Cellular, GPS and K-PCS/PCS band
- Usable passbands 70 MHz (CELL), 2 MHz (GPS), 120 MHz (K-PCS), 140 MHz (PCS), 60 MHz (WCDMA)
- Very low insertion attenuation in CELL, GPS and PCS/K-PCS/WCDMA band
- Very low amplitude ripple in all bands
- $\blacksquare$  Integrated low loss GPS filter with single ended output 50  $\Omega$
- No switches and control lines required
- Shunt inductor from ANT pin to ground used for ESD protection and matching



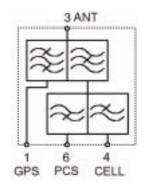
#### **Features**

- Package size 2.5 x 2.0 x 1.2 mm<sup>3</sup>
- Package code DCT6C
- RoHS compatible
- Approximate weight 0.021 g
- Package for Surface Mount Technology (SMT)
- Ni, gold-plated terminals
- Electrostatic Sensitive Device (ESD)



#### Pin configuration

- 1 GPS Output
- 3 ANT Input
- 4 CELL Output
- 6 PCS/K-PCS/WCDMA Output
- 2,5 Ground





B9102

CELL/GPS/(K-PCS,PCS,WCDMA) Triplexer

859 / 1575.42 / 1810 / 1920 / 2140 MHz

**Data Sheet** 

#### **Characteristics**

Temperature range for specification:  $T = -30 \,^{\circ}\text{C} \text{ to } +85 \,^{\circ}\text{C}$ Terminating source impedance:

 $\begin{array}{lll} \rm Z_S & = & 50\,\Omega \ \parallel 6.8\,nH \ (ANT) \\ \rm Z_L & = & 50\,\Omega \ (CELL,GPS,PCS/K-PCS/WCDMA) \end{array}$ Terminating load impedance:

			B9102			
			min.	typ. @ 25 °C	max.	
ANT - CELL						
Center frequency		f <sub>C</sub>		859.0		MHz
Maximum insertion attenuation		$\alpha_{max}$				
824.0 894.0	MHz			0.65	0.9	dB
VSWR						
(ANT port) 824.0 894.0	MHz			1.35	1.7	
(CELL port) 824.0 894.0	MHz			1.25	1.7	
ANT - K-PCS						
Center frequency		f <sub>C</sub>		1810.0	_	MHz
Maximum insertion attenuation		$\alpha_{max}$				
1750.0 1870.0	MHz			0.75	1.0	dB
VSWR						
(ANT port) 1750.0 1870.0	MHz			1.25	1.6	
(K-PCS port)1750.0 1870.0	MHz			1.25	1.6	
ANT - PCS						
Center frequency		f <sub>C</sub>		1920.0	_	MHz
Maximum insertion attenuation		$\alpha_{max}$				
1850.0 1990.0	MHz			0.65	0.9	dB
VSWR						
(ANT port) 1850.0 1990.0	MHz			1.25	1.6	
(PCS port) 1850.0 1990.0	MHz			1.2	1.6	
ANT - WCDMA (Band 1 Rx)						
Center frequency		f <sub>C</sub>		2140.0		MHz
Maximum insertion attenuation		$\alpha_{max}$				
2110.0 2170.0	MHz	~ max		1.3	1.6	dB
VSWR						
(ANT port) 2110.0 2170.0	MHz			2.0	2.3	
(WCDMA port)2110.02170.0	MHz			1.7	2.0	
(1100 lin port)2110.02170.0	1411 12			'.'	2.0	



B9102

CELL/GPS/(K-PCS,PCS,WCDMA) Triplexer

859 / 1575.42 / 1810 / 1920 / 2140 MHz

**Data Sheet** 



			B9102		
		min.	typ.	max.	
ANT ODG			@ 25 °C		
ANT - GPS	1		1575 10		NAL I-
Center frequency Maximum insertion attenuation	f <sub>C</sub>		1575.42		MHz
1574.42 1576.42 MHz	$\alpha_{max}$		1.1	1.8	dB
VSWR			'.'	1.0	UD
(ANT port) 1574.42 1576.42 MHz			1.2	1.8	
(GPS port) 1574.42 1576.42 MHz			1.25	1.8	
(Cr C porty for 11.12 iii 10.10.12 iiii.12			1.20	1.0	
Attenuation	α				
10.0 824.0 MHz		32	45		dB
824.0 849.0 MHz		32	44		dB
849.0 1495.0 MHz		30	36		dB
1495.0 1515.0 MHz		25	37		dB
1515.0 1535.0 MHz		10	25		dB
1610.0 1635.0 MHz		10	25		dB
1635.0 1710.0 MHz		25	35		dB
1710.0 1750.0 MHz		25	37		dB
1750.0 1850.0 MHz		32	39		dB
1850.0 1910.0 MHz		32	42		dB
1910.0 1980.0 MHz		32	42		dB
1980.0 2170.0 MHz		25	34		dB
2170.0 2700.0 MHz		15	22		dB
2700.0 3500.0 MHz		8	15		dB
3500.0 6000.0 MHz		4	7	_	dB
CELL - GPS					
Attenuation	α				
1574.42 1576.42 MHz		20	34		dB
824.0 849.0 MHz		42	46		dB
K-PCS - GPS					
Attenuation	α				
1574.42 1576.42 MHz		12	22		dB
1750.0 1870.0 MHz		35	38		dB
PCS - GPS					
Attenuation	α				
1574.42 1576.42 MHz		12	22		dB
1850.0 1910.0 MHz		38	44	_	dB



B9102

CELL/GPS/(K-PCS,PCS,WCDMA) Triplexer

859 / 1575.42 / 1810 / 1920 / 2140 MHz

**Data Sheet** 



## **Maximum ratings**

Operable temperature range	Т	-30/+85	°C	
Storage temperature range	$T_{stg}$	-40/+85	°C	
DC voltage	$V_{DC}$	5	V	at GPS port
ESD voltage	$V_{ESD}$	50 <sup>1)</sup>	V	machine model, 10 pulses
Input power at				source and load impedance 50 $\Omega$
CELL port				effective power in the on-state
824 849 MHz	$P_{IN}$	31	dBm	continuous wave signal
PCS/K-PCS port				
1750 1910 MHz	$P_{IN}$	31	dBm	

<sup>1)</sup> acc. to JESD22-A115A (machine model), 10 negative & 10 positive pulses.



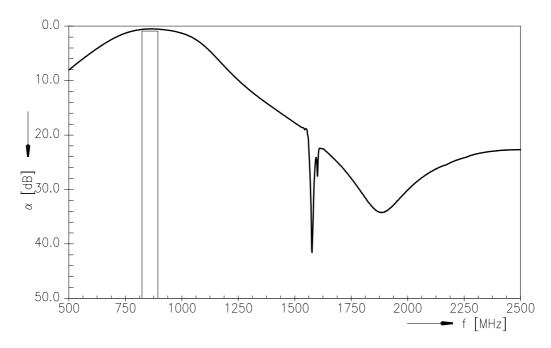
B9102

CELL/GPS/(K-PCS,PCS,WCDMA) Triplexer 859 / 1575.42 / 1810 / 1920 / 2140 MHz

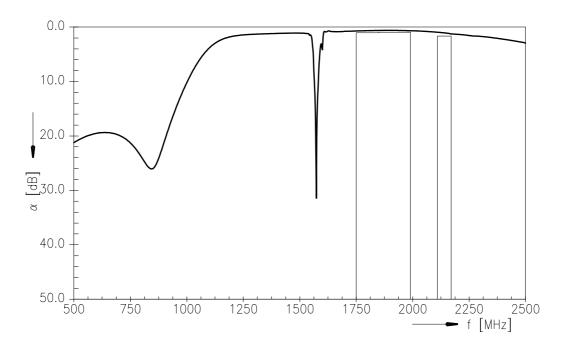
**Data Sheet** 

#### 

ANT - CELL (transfer function, PCB loss deembedded):



ANT - PCS/K-PCS/WCDMA (Band 1 Rx) (transfer function, PCB loss deembedded):





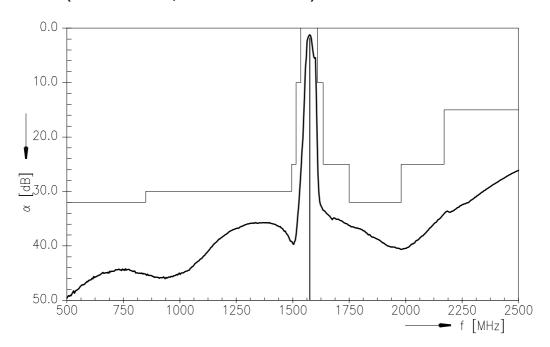
**SAW Components** 

B9102

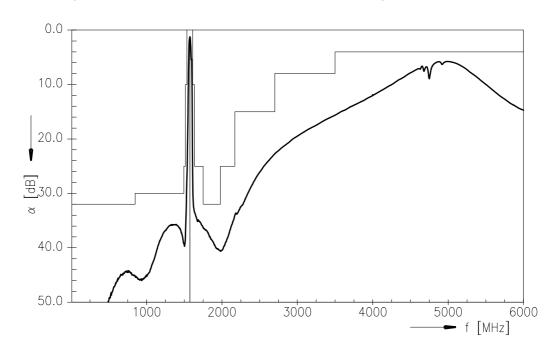
CELL/GPS/(K-PCS,PCS,WCDMA) Triplexer 859 / 1575.42 / 1810 / 1920 / 2140 MHz

Data Sheet

## ANT - GPS (transfer function, PCB loss deembedded):



## ANT - GPS (transfer function wide band, PCB loss deembedded):





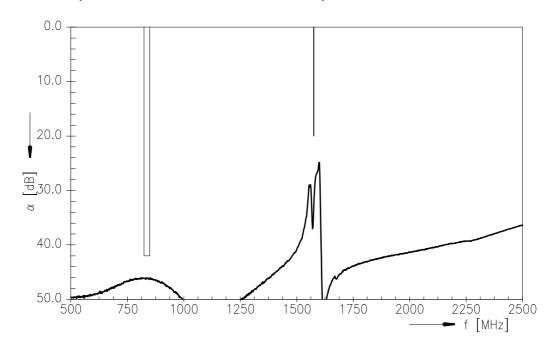
B9102

CELL/GPS/(K-PCS,PCS,WCDMA) Triplexer 859 / 1575.42 / 1810 / 1920 / 2140 MHz

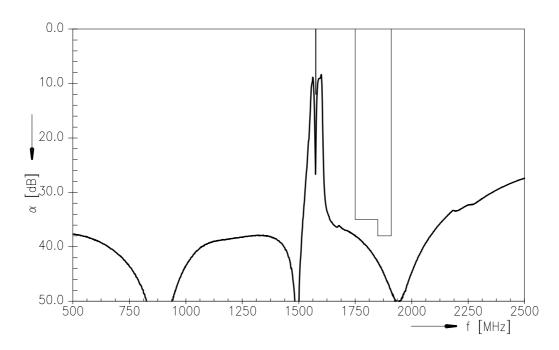
**Data Sheet** 

#### 

## CELL - GPS (transfer function, PCB loss deembedded):



## PCS/K-PCS - GPS (transfer function, PCB loss deembedded):





B9102

CELL/GPS/(K-PCS,PCS,WCDMA) Triplexer

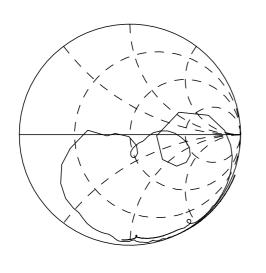
859 / 1575.42 / 1810 / 1920 / 2140 MHz

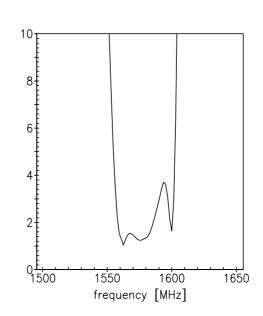
**Data Sheet** 



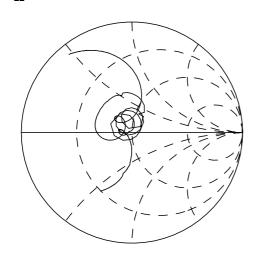
Smith charts / VSWR

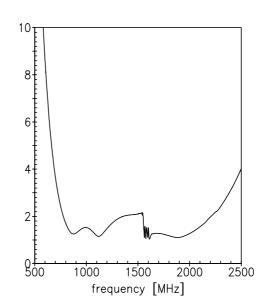
S<sub>11</sub> GPS





S<sub>22</sub> ANT





VSWR



B9102

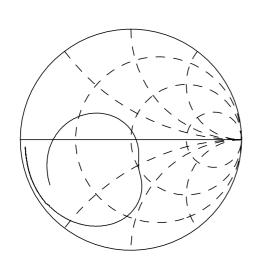
CELL/GPS/(K-PCS,PCS,WCDMA) Triplexer

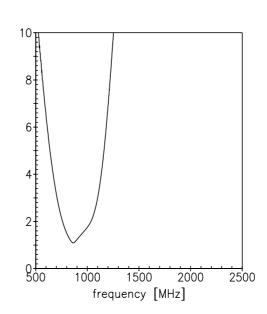
859 / 1575.42 / 1810 / 1920 / 2140 MHz

**Data Sheet** 

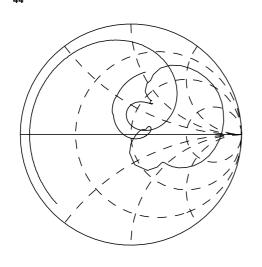
Smith charts / VSWR

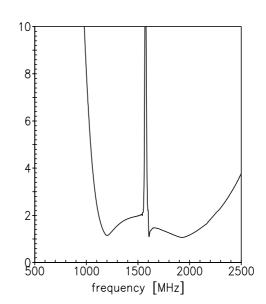
S<sub>33</sub> CELL





S<sub>44</sub> PCS/K-PCS







B9102

CELL/GPS/(K-PCS,PCS,WCDMA) Triplexer

859 / 1575.42 / 1810 / 1920 / 2140 MHz

**Data Sheet** 



#### References

Туре	B9102
Ordering code	B39162B9102J810
Marking and package	C61157-A3-A36
Packaging	F61074-V8225-Z000
Date codes	L_1126
S-parameters	B9102_NB.s4p
Soldering profile	S_6001
RoHS compatible	defined as compatible with the following documents: "DIRECTIVE 2002/95/EC OF THE EUROPEAN PARLIA- MENT AND OF THE COUNCIL of 27 January 2003 on the re- striction of the use of certain hazardous substances in electri- cal and electronic equipment. 2005/618/EC from April 18th, 2005, amending Directive 2002/95/EC of the European Par- liament and of the Council for the purposes of establishing the maximum concentration values for certain hazardous sub- stances in electrical and electronic equipment."
Moldability	Before using in overmolding environment, please contact your EPCOS sales office.

For further information please contact your local EPCOS sales office or visit our webpage at www.epcos.com .

#### Published by EPCOS AG Surface Acoustic Wave Components Division P.O. Box 80 17 09, 81617 Munich, GERMANY

 $\ensuremath{\texttt{©}}$  EPCOS AG 2009. This brochure replaces the previous edition.

For questions on technology, prices and delivery please contact the Sales Offices of EPCOS AG or the international Representatives.

Due to technical requirements components may contain dangerous substances. For information on the type in question please also contact one of our Sales Offices.



The following applies to all products named in this publication:

- Some parts of this publication contain statements about the suitability of our products for certain areas of application. These statements are based on our knowledge of typical requirements that are often placed on our products in the areas of application concerned. We nevertheless expressly point out that such statements cannot be regarded as binding statements about the suitability of our products for a particular customer application. As a rule, EPCOS is either unfamiliar with individual customer applications or less familiar with them than the customers themselves. For these reasons, it is always ultimately incumbent on the customer to check and decide whether an EPCOS product with the properties described in the product specification is suitable for use in a particular customer application.
- We also point out that in individual cases, a malfunction of electronic components or failure before the end of their usual service life cannot be completely ruled out in the current state of the art, even if they are operated as specified. In customer applications requiring a very high level of operational safety and especially in customer applications in which the malfunction or failure of an electronic component could endanger human life or health (e.g. in accident prevention or life-saving systems), it must therefore be ensured by means of suitable design of the customer application or other action taken by the customer (e.g. installation of protective circuitry or redundancy) that no injury or damage is sustained by third parties in the event of malfunction or failure of an electronic component.
- 3. The warnings, cautions and product-specific notes must be observed.
- 4. In order to satisfy certain technical requirements, some of the products described in this publication may contain substances subject to restrictions in certain jurisdictions (e.g. because they are classed as hazardous). Useful information on this will be found in our Material Data Sheets on the Internet (www.epcos.com/material). Should you have any more detailed questions, please contact our sales offices.
- 5. We constantly strive to improve our products. Consequently, the products described in this publication may change from time to time. The same is true of the corresponding product specifications. Please check therefore to what extent product descriptions and specifications contained in this publication are still applicable before or when you place an order. We also reserve the right to discontinue production and delivery of products. Consequently, we cannot guarantee that all products named in this publication will always be available. The aforementioned does not apply in the case of individual agreements deviating from the foregoing for customer-specific products.
- 6. Unless otherwise agreed in individual contracts, all orders are subject to the current version of the "General Terms of Delivery for Products and Services in the Electrical Industry" published by the German Electrical and Electronics Industry Association (ZVEI).
- 7. The trade names EPCOS, BAOKE, Alu-X, CeraDiode, CSMP, CSSP, CTVS, DeltaCap, DSSP, MiniBlue, MiniCell, MKK, MLSC, MotorCap, PCC, PhaseCap, PhaseCube, PhaseMod, PhiCap, SIFERRIT, SIFI, SIKOREL, SilverCap, SIMDAD, SIMID, SineFormer, SIOV, SIP5D, SIP5K, ThermoFuse, WindCap are trademarks registered or pending in Europe and in other countries. Further information will be found on the Internet at www.epcos.com/trademarks.